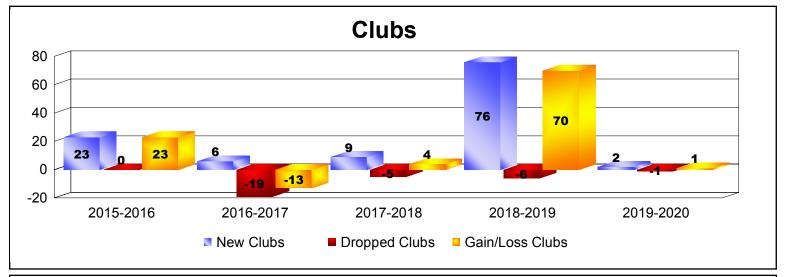
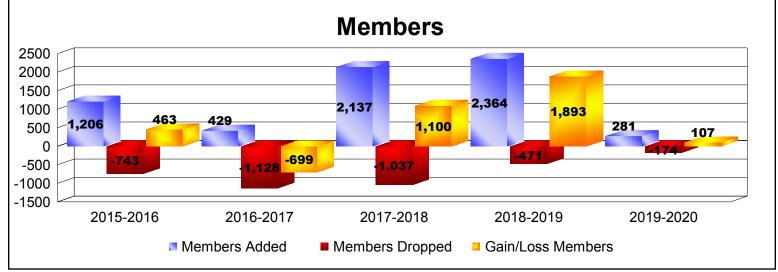
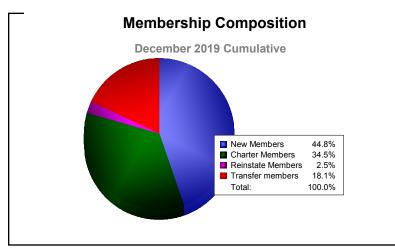
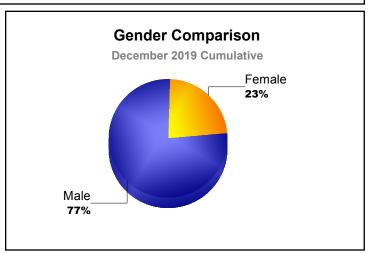
District 315A2 As of December 2019 Cumulative

Year	New Clubs	Dropped Clubs	Gain/ Loss Clubs	New Members	Charter Members	Reinstate Members	Transfer Members	Total Member Added	Total Members Dropped	Gain/ Loss Members
2015-2016	23	0	23	313	689	189	15	1206	-743	463
2016-2017	6	-19	-13	275	137	4	13	429	-1128	-699
2017-2018	9	-5	4	1065	563	434	75	2137	-1037	1100
2018-2019	76	-6	70	462	1753	105	44	2364	-471	1893
2019-2020	2	-1	1	126	97	7	51	281	-174	107
Average	23	-6	17	448	648	148	40	1283	-711	573









MBR0065 Page 1 of 1 1/6/2020 4:33:05AM